

Daily Derivatives & Market Report

CONTENTS

Page No.	Particulars
2	Market Summary
3	Nifty Futures – Derivatives Snap
4	Bank Nifty Futures – Derivatives Snap
5	Activity in Nifty Options
6	What do Nifty Technical suggest
7	Derivative Analysis
8	Disclaimer

Index Trend Analysis

Pivot(Daily)	Close	S2	S1	Pivot	R1	R2	Daily	Weekly	Monthly
Nifty	10458	10399	10429	10477	10507	10555	Sell	Sell	Sell
Sensex	34047	33851	33949	34114	34212	34377	Sell	Sell	Sell
Nifty Futures	10457	10384	10421	10475	10511	10566	Sell	Sell	Sell
Bank Nifty	24903	24623	24763	24994	25134	25366	Sell	Sell	Sell
CNX IT	12769	12677	12723	12783	12829	12889	Sell	Sell	Sell



Market Summary

Domestic Indices	Close	Points	% Chg
SENSEX	34046.9	-137.1	-0.4
NIFTY	10458.4	-34.5	-0.3
MIDCAP	16461.3	-101.3	-0.6
SMLCAP	18084.9	-43.0	-0.2
BSEFMC	10515.1	8.7	0.1
AUTO	24819.3	-13.1	-0.1
POWER	2212.5	-10.6	-0.5
REALTY	2449.4	-18.9	-0.8
BSE IT	12439.9	-65.8	-0.5
BANKEX	28072.2	-241.7	-0.9
OILGAS	15521.1	15.3	0.1
METAL	15030.1	-143.7	-1.0

Currency Futures	Close	Pre. Pts	% Chg
26-Feb-18 EUR-INR	79.78	79.97	-0.23
26-Feb-18 USD-INR	65.37	65.33	0.06
26-Feb-18 GBP-INR	89.90	90.79	-0.98
26-Feb-18 JPY-INR	61.27	61.04	0.37

Advance/ Decline	Adv	Dec	Un Ch.
NSE	563	938	72
BSE	1166	1543	156

FII/DII Capital Mkt*	Buy	Sell	Net
FII	5514	5273	242
DII	3323	3326	(3)

*NOTE: - FII AND DII data figure is provisional

Market Commentary

Indian equity benchmarks ended the volatile day of trade with a cut of over one third of a percent. Markets traded choppy for most part of the day, as sentiments remained dampened after former RBI governor D Subbarao cautioned against India's deficit challenge and said the country is no longer the sweet spot due to rising oil prices. Some anxiety also came after India reported a fiscal deficit of Rs 6.77 trillion (\$103.72 billion) for April-January or 113.7 per cent of the target originally set for the fiscal year that ends in March. After trading negative in morning deals, Indian equity benchmarks made splendid recovery to get back in green terrain, as traders took some solace with report that the Indian economy grew at five-quarter high of 7.2% in the October-December period reflecting overall recovery due to good show by agriculture, manufacturing, construction and certain services. The economy is expected to grow at 6.6% in the current fiscal ending March 31, as per the second advanced estimates of the Central Statistics Office (CSO), compared to 7.1% in 2016-17. The earlier estimate was 6.5%. The growth for the second quarter (July-September) has been revised upwards to 6.5%, from 6.3% estimated earlier by the CSO.

Weak opening in European markets too dampened sentiments after a survey showed that euro zone's manufacturing boom slowed a little further last month but factories across the bloc still appear to be enjoying their best growth spell in almost two decades. Asian markets exhibited mixed trend. Chinese markets edged higher with a private survey showing that growth in China's manufacturing sector unexpectedly picked up to a six-month high in February as factories rushed to replenish inventories to meet rising new orders.

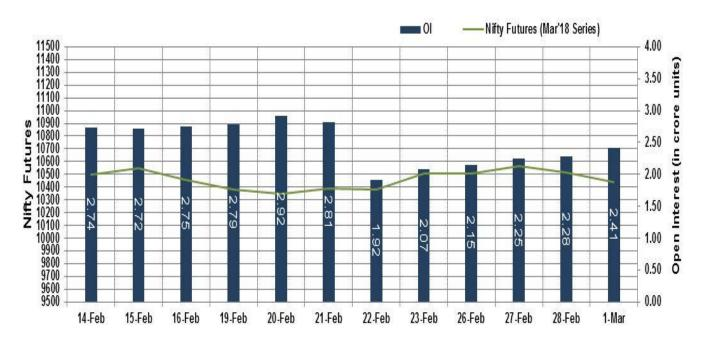
Market Turnover & FII Derivative Data

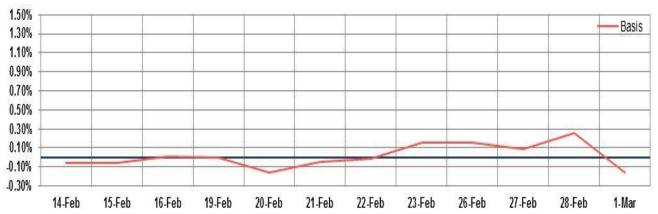
Market TO	Current	Previous	Net%
BSE CASH	3926	3276	20
NSE CASH	27986	35921	(22)
NSE FO	1318649	778710	69

FII Derivatives	Buy	Sell	Net
Ind. Futures	2063	2416	(353)
Ind. Options	80279	79089	1190
Stk. Futures	9952	9589	363
Stk. Options	5126	5063	63



Nifty Futures

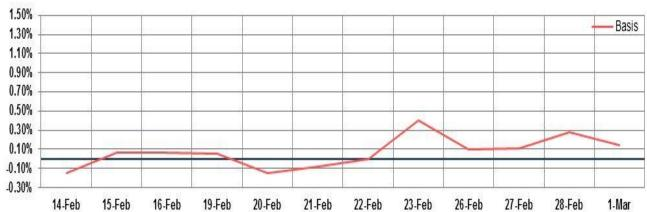




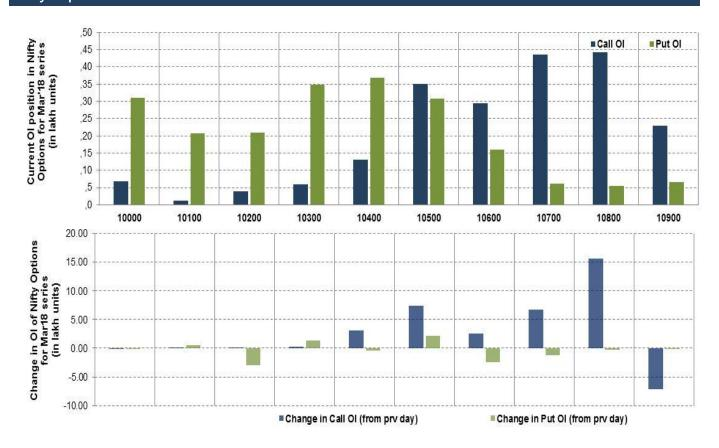


Bank Nifty Futures





Nifty Options



Note – Change in OI of Nifty Options refers to change from previous trading day Source-NSE, SIHL Derivatives Research (Institutional Equities)

- → Among Nifty calls 10,800 SP from the March month expiry was the most active call with an addition of 1.56 million in open interest.
- → Among Nifty puts, 10,400 SP from the March month expiry was the most active put with a reduction of 0.04 million open interests.
- → The maximum OI outstanding for Calls was at 10,800 SP (4.43mn) and that for Puts was at 10,400 SP (3.68mn)



Nifty Technical & Indices Levels



Nifty Cash prices have settled at 10458.35 down by 0.33% from its previous close. On the upper side it has resistance of 10500 and 10550 levels, while lower side it has support of 10400 and 10350 levels. Intraday traders should be cautious and take position accordingly.



Fresh Longs ↑ Open Interest ↑ Pr					
Script	Prev. OI	Cur. OI	% Chg. OI	LTP	Price % Chg
IDBI	50,360,000	66,130,000	31.31	80.85	7.87
NIITTECH	1,395,000	1,572,000	12.69	871.00	3.75
BAJFINANCE	5,677,500	5,948,000	4.76	1662.00	0.84
REPCOHOME	1,078,200	1,122,300	4.09	575.25	1.37
Short-Covering ↓ Open Interest	Price				
Script	Prev. OI	Cur. OI	% Chg. OI	LTP	Price % Chg
MINDTREE	2,001,600	1,968,000	-1.68	813.30	0.01
IGL	5,909,750	5,805,250	-1.77	306.50	0.28
EXIDEIND	13,052,000	12,656,000	-3.03	209.45	0.50
CUMMINSIND	667,800	646,800	-3.14	808.95	1.00
Fresh Shorts ↑ Open Interest ↓ P	rice				
Script	Prev. OI	Cur. OI	% Chg. OI	LTP	Price % Chg
TORNTPHARM	282,000	346,000	22.70	1330.05	-2.46
AXISBANK	47,078,400	52,042,800	10.54	525.70	-0.79
INDIANB	3,954,000	4,340,000	9.76	316.25	-4.74
OFSS	132,900	144,600	8.80	3846.05	-2.70
Long Unwinding → Open Interest	→ Price				
Script	Prev. OI	Cur. OI	% Chg. OI	LTP	Price % Chg
HEXAWARE	4,629,000	4,497,000	-2.85	345.20	-0.46
ORIENTBANK	15,876,000	15,390,000	-3.06	99.40	-1.49
BHARATFORG	7,106,400	6,859,200	-3.48	781.15	-1.64
PIDILITIND	1,258,000	1,214,000	-3.50	894.20	-0.72

Disclaimer:

The Information provided by SMS or in newsletter or in any document has been prepared by Shah Investor's Home Ltd (SIHL). The Information provided by SMS or in newsletter does not constitute an offer or solicitation for the purchase or sale of any financial instrument or as an official confirmation of any transaction. The information contained herein is from publicly available data or other sources believed to be reliable, but we do not represent that it is accurate or complete and it should not be relied on as such. SIHL or any of its affiliates/ group companies shall not be in any way responsible for any loss or damage that may arise to any person from any inadvertent error in the information contained in this report or SMS. This Information provided by SMS, reports or in newsletter is provided for assistance only and is not intended to be and must not alone be taken as the basis for an investment decision. The user assumes the entire risk of any use made of this information. Each recipient of this Information provided by SMS, report or in newsletter should make such investigation as it deems necessary to arrive at an independent evaluation of an investment in the securities of companies referred to in this information provided by SMS, report or in newsletter (including the merits and risks involved), and should consult his own advisors to determine the merits and risks of such investment. The investment discussed or views expressed may not be suitable for all investors. This information is strictly confidential and is being furnished to you solely for your information.

The information should not be reproduced or redistributed or passed on directly or indirectly in any form to any other person or published, copied, in whole or in part, for any purpose. The information provided by report or SMS is not directed or intended for distribution to, or use by, any person or entity who is a citizen or resident of or located in any locality, state, country or other jurisdiction, where such distribution, publication, availability or use would be contrary to law, regulation or which would subject SIHL and affiliates/ group companies to any registration or licensing requirements within such jurisdiction. The distribution of this Information provided by SMS or in newsletter in certain jurisdictions may be restricted by law, and persons in whose possession this Information provided by SMS or in newsletter comes, should inform themselves about and observe, any such restrictions. The information given or Information provided by SMS, report or in newsletter is as of the date of the issue date of report or the date on which SMS provided and there can be no assurance that future results or events will be consistent with this information. This information is subject to change without any prior notice. SIHL reserves the right to make modifications and alterations to this statement as may be required from time to time. However, SIHL is under no obligation to update or keep the information current.

Nevertheless, SIHL is committed to providing independent and transparent recommendation to its client and would be happy to provide any information in response to specific client queries. Neither SIHL nor any of its affiliates, group companies, directors, employees, agents or representatives shall be liable for any damages whether direct, indirect, special or consequential including lost revenue or lost profits that may arise from or in connection with the use of the information. Past performance is not necessarily a guide to future performance. The disclosures of interest statements incorporated in the Information provided by SMS, report or in newsletter are provided solely to enhance the transparency and should not be treated as endorsement of the views expressed in the report. The analyst for this report certifies that all of the views expressed in this report accurately reflect his or her personal views about the subject company or companies and its or their securities, and no part of his or her compensation was, is or will be, directly or indirectly related to specific recommendations or views expressed in this report.

About Us:

Shah Investor's Home Ltd (SIHL) is an ISO 9001:2008 Certified financial Services Company established in 1994 at Ahmadabad, Gujarat. Customer satisfaction is guaranteed through our diversified product portfolio, professional management and customer first attitude. SIHL was the first broking house in Gujarat with membership in National Securities Depository Ltd (NSDL) and was the first broking name providing services in NSE F&O in Ahmedabad. Today, SIHL ranks among the top most players in Gujarat in retail stock broking area with 45 branches, 350 franchisee across India and providing service to more than 1,25,000 clients.